# **MORNSUN®**

40W isolated DC-DC converter
Ultra-wide input and regulated single output



**FEATURES** 

- Ultra-wide 4:1 input voltage range
- Reinforced isolation, I/O isolation test voltage 3.0KVDC/1.5KVAC
- Operating ambient temperature range: -40°C to +85°C
- Input under-voltage protection, output short-circuit, over-current, over-voltage protection, over-temperature protection
- Input reverse polarity protection available with chassis (A2S) or 35mm Din-Rail mounting (A4S) version
- Industry standard pin-out

Patent Protection RoHS EN62368-1 BS EN62368-1

URF1D\_LD-40WR3 series of isolated 40W DC-DC converter products have an ultra-wide input voltage of 40-160VDC and feature efficiency of up to 91%. Meet reinforced isolation, input to output isolation is tested with 3000VDC/1500VAC and the converters safely operate in an ambient temperature of -40°C to +85°C. Input under-voltage protection, output short circuit, over-current, over-voltage, over-temperature protection. It is ideally suiting electronic equipment and railway vehicle applications using 72V, 96V and 110V battery voltages.

Selection Guide							
		Input Voltage (VDC)		O	utput	Full Load	Max. Capacitive
Certification	Part No. ®	Nominal <sup>®</sup> (Range)	Max.®	Voltage (VDC)	Current(mA) Max./Min.	Efficiency® (%) Min./Typ.	Load(µF)
	URF1D03LD-40WR3	110 (40-160)	170	3.3	10000/0	85/87	10000
	URF1D05LD-40WR3			5	8000/0	86/88	10000
ENL/DC ENL	URF1D12LD-40WR3			12	3333/0	89/91	2700
EN/BS EN	URF1D15LD-40WR3			15	2667/0	89/91	1680
	URF1D24LD-40WR3			24	1667/0	87/89	680
	URF1D48LD-40WR3			48	833/0	87/89	470

Note:

- Ouse "H" suffix for heat sink mounting, "A2S" suffix for chassis mounting and "A4S" suffix for Din-Rail mounting. We recommend to choose modules with a heat sink for enhanced heat dissipation and applications with extreme temperature requirements;
- ②Minimum input voltage and start-up voltage are increased by 1V for all models with A2S (wiring) and A4S (rail) suffixes because of the input reverse polarity function:
- 3 Exceeding the maximum input voltage may cause permanent damage;
- (4) Efficiency is measured at nominal input voltage and rated output load; efficiencies for A2S and A4S Model's is decreased by 2% due to the input reverse polarity protection.

Input Specifications						
Item	Operating Conditions		Min.	Тур.	Max.	Unit
Input Current (full load / no-load)	Nominal input voltage	3.3V output		345/5	353/15	
inpui cuitetti (tuli loda / 110-10da)		Others		413/3	423/15	mA
Reflected Ripple Current	Nominal input voltage		-	25		
Surge Voltage (1sec. max.)			-0.7		180	
Start-up Voltage	100% load		-		40	VDC
Input Under-Voltage Protection			28	32		
Start-up Time	Nominal input voltage & constant resistance load			20		ms
Input Filter				Pi ·	filter	

**MORNSUN®** 

MORNSUN Guangzhou Science & Technology Co., Ltd.

# DC/DC Converter URF1D\_LD-40WR3 Series



Hot Plug			Unavailable			
Ctrl*	Module on	Ctrl p	Ctrl pin open or pulled high (3.5-12VDC)			
	Module off	Ctrl pin pulled low to GND (0-1.2VDC)				
	Input current when off	-	2	10	mA	
Note: *The Ctrl pin voltage is referenced to input GND.						

Output Specifications	S					
Item	Operating Conditions	Operating Conditions		Тур.	Max.	Unit
Voltage Accuracy	0% -100% load			±1	±3	
Linear Regulation	Input voltage variation fro	om low to high at full load		±0.4	±1	%
Load Regulation	0% -100% load	0% -100% load		±0.5	±1	
Transient Recovery Time				300	500	μs
	25% load step change, nominal input voltage	3.3V/5V output		±5	±8	%
Transient Response Deviation		Others		±3	±5	
Temperature Coefficient	Nominal input voltage, fu	ll load		±0.02	±0.03	%/°C
Ripple & Noise *	20MHz bandwidth, nomin	al input voltage, full load		150	200	mV p-p
Trim			90	-	110	00.7
Over-voltage Protection					160	%Vo
Over-current Protection	Input voltage range		110		190	%lo
Short-circuit Protection				Continuous,	self-recovery	,

Note: \*Ripple & Noise at < 5% load is 5%Vo max. The "parallel cable" method is used for Ripple and Noise test, please refer to DC-DC Converter Application Note for specific information.

General Specification	ns				
Item	Operating Conditions	Min.	Тур.	Max.	Unit
	Input-output Electric Strength Test for 1 minute with a leakage current of 1mA max.	3000			VDC
Isolation	Input-output Electric Strength Test for 1 minute with a leakage current of 5mA max.	1500			VAC
	Input/output-case Electric Strength Test for 1 minute with a leakage current of 1mA max.	1500			VDC
Insulation Resistance	Input-output resistance at 500VDC	1000			MΩ
Isolation Capacitance	Input-output capacitance at 100KHz/0.1V		2200	3000	pF
Operating Temperature	See Fig. 1	-40		+85	
Storage Temperature		-55		+125	°C
Over-temperature Protection			100	130	
Storage Humidity	Non-condensing	5	-	95	%RH
Pin Soldering Resistance Temperature	Soldering spot is 1.5mm away from case for 10 seconds			+300	°C
Switching Frequency*	PWM mode		220		KHz
Vibration		IEC61373 - Category 1, Grade B			
MTBF	MIL-HDBK-217F@25°C	500			K hours

Mechanical Specifications				
Case Materio	al	Aluminum alloy		
	Without heat sink	Horizontal package	50.80 x 25.40 x 11.80 mm	
		A2S chassis mounting	76.00 x 31.50 x 21.20 mm	
Dimensions		A4S Din-rail mounting	76.00 x 31.50 x 25.80 mm	
DIFFICIONS		Horizontal package	51.40 x 26.20 x 16.50 mm	
	With heat sink	A2S chassis mounting	76.00 x 31.50 x 25.30 mm	
		A4S Din-rail mounting	76.00 x 31.50 x 29.90 mm	

**MORNSUN**<sup>®</sup>

MORNSUN Guangzhou Science & Technology Co., Ltd.

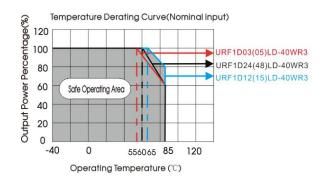


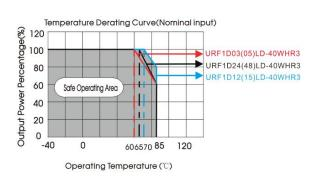
Weight	Without heat sink	Horizontal package/A2S chassis mounting/A4S Din-rail mounting	32.3g/56.3g/76.3g (Typ.)
	With heat sink	Horizontal package/A2S chassis mounting/A4S Din-rail mounting	41.0g/65.0g/85.0g (Typ.)
Cooling Method		Free air convection	

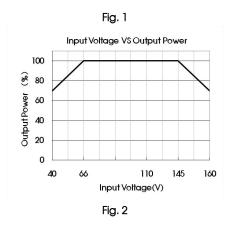
Electron	nagnetic com	npatibility (EMC	C) (EN62368)	
Emissions	CE	CISPR32/EN55032	CLASS B(see Fig. 4-①/4-③ for recommended circuit)	
ETTISSIOTIS	RE	CISPR32/EN55032	CLASS B (see Fig. 4-1)/4-3 for recommended circuit)	
	ESD	IEC/EN61000-4-2	Contact ±6KV/Air ±8KV	perf. Criteria A
	RS	IEC/EN61000-4-3	20V/m	perf. Criteria A
Immunity	EFT	IEC/EN61000-4-4	100kHz ±4KV (see Fig.4-2)/4-4 for recommended circuit)	perf. Criteria A
y	Surge	IEC/EN61000-4-5	line to line ±2KV (2 $\Omega$ 18uF see Fig.4-2/4-4 for recommended circuit)	perf. Criteria A
	CS	IEC/EN61000-4-6	10 Vr.m.s	perf. Criteria A

Electron	nagnetic Cor	npatibility (EMC) (EN50155)	
	CE	EN50121-3-2 150kHz-500kHz 99dBuV (see Fig. 4-①/4-③ for recommended circuit) EN55016-2-1 500kHz-30MHz 93dBuV	
Emissions	RE	EN50121-3-2 30MHz-230MHz 40dBuV/m at 10m (see Fig. 4-1)/4-3 for recommended	ed circuit)
	ESD	EN55016-2-1 230MHz-1GHz 47dBuV/m at 10m EN50121-3-2 Contact ±6KV/Air ±8KV	perf. Criteria A
	RS	EN50121-3-2 20V/m	perf. Criteria A
Immunity	EFT	EN50121-3-2 ±2kV 5/50ns 5kHz (see Fig .4-2)/4-4 for recommended circuit)	perf. Criteria A
	Surge	EN50121-3-2 line to line $\pm 1 \text{KV} (42\Omega, 0.5\mu\text{F})$ (see Fig .4-2/4-4) for recommended circuit)	perf. Criteria A
	CS	EN50121-3-2 0.15MHz-80MHz 10 Vr.m.s	perf. Criteria A

# Typical Characteristic Curves

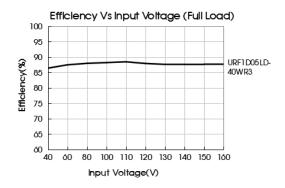


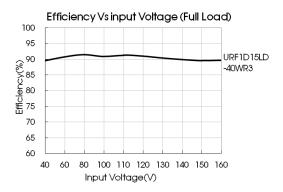


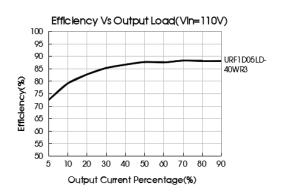


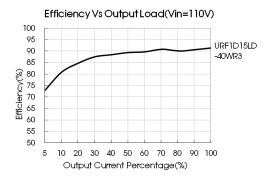
Note:

Fig.2 Input voltage VS output power derating curve for reference only, when opearting, as long as the case temperature does not exceed 100 °C, the product can be used under any conditions within the input voltage and output load range.







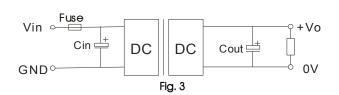


#### Design Reference

#### 1. Typical application

All DC-DC converters of this series are tested before delivery using the recommended circuit shown in Fig. 3.

Input and/or output ripple can be further reduced by appropriately increasing the input & output capacitor values Cin and Cout and/or by selecting capacitors with a low ESR (equivalent series resistance). Also make sure that the capacitance is not exceeding the max. capacitive load value of the product.



Vout(VDC)	Fuse	Cin	Cout
3.3, 5			470µF
12, 15	2A, slow blow	100µF	220µF
24, 48			100µF

#### 2. EMC compliance circuit

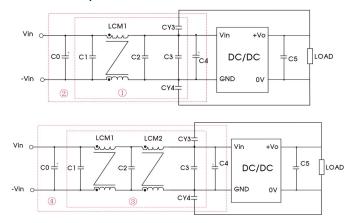


Fig.4 List of components:				
C0, C4	100μF/200V			
C1, C2	2.2µF/250V			
С3	Refer to the Cin in Fig.3			
LCM1	10mH, recommended to use MORNSUN P/N: FL2D-30-103(C)			
LCM2	2.2mH, recommended to use MORNSUN P/N: FL2D-30-222			
CY3, CY4	2200pF/400VAC			
C5	Refer to the Cout in Fig.3			

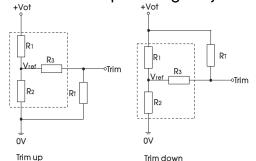
Fig. 4

#### Notes:

1. For 3.3VDC, 5VDC, 12VDC, 15VDC, 24VDC output EMC tests we use Part ② in Fig. 4 for immunity and part ① for emissions test.

2. For 48VDC voltage EMC tests we use Part ④ in Fig. 4 for immunity and part ③ for emissions test.

#### 3. Trim Function for Output Voltage Adjustment (open if unused)



Calculating Trim resistor values:

up: 
$$RT = \frac{GR_2}{R_2 - a} - R_3$$
  $a = \frac{VO' - Vref}{VO' - Vref} \cdot R_1$   
down:  $RT = \frac{aR_1}{R_1 - a} - R_3$   $a = \frac{VO' - Vref}{Vref} \cdot R_2$ 

RT = Trim Resistor value; a = self-defined parameter; Vo' = desired output voltage

TRIM resistor connection (dashed line shows internal resistor network)

Vout(V)	R1(KΩ)	<b>R2(K</b> Ω)	R3(KΩ)	Vref(V)
3.3	4.801	2.87	10	1.24
5	2.883	2.87	10	2.5
12	11.000	2.87	15	2.5
15	14.384	2.87	15	2.5
24	24.872	2.87	17.8	2.5
48	55.28	3.0	20	2.5

#### 4. Reflected Ripple Current testing circuit

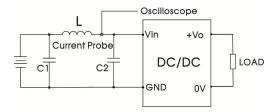


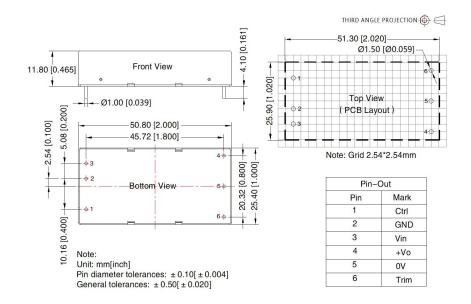
Fig.5 Parc	Fig.5 Parameter description:				
C1	220uF, ESR<1.0Ω at 100KHz				
L	4.7uH				
C2	4.7uF/250V				

Fig.5

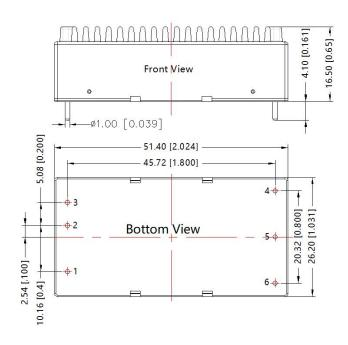
- 5. The products do not support parallel connection of their output
- For additional information please refer to DC-DC converter application notes on www.mornsun-power.com



## Horizontal Package (without heat sink) Dimensions and Recommended Layout



#### Horizontal Package (with heat sink) Dimensions





Pin-Out				
Pin	Function			
1	Ctrl			
2	GND			
3	Vin			
4	+Vo			
5	0V			
6	Trim			

Note:

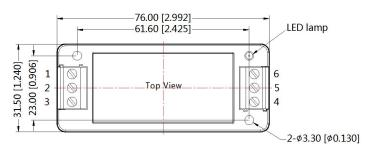
Unit: mm[inch]

General tolerances:  $\pm 0.50[\pm 0.020]$ 

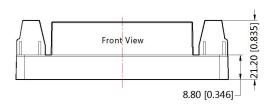


# URF1D\_LD-40WR3A2S (without heatsink) Dimensions





		Pin-	-Out			
Pin	1	2	3	4	5	6
Function	Ctrl	GND	Vin	+Vo	0V	Trim



Note:

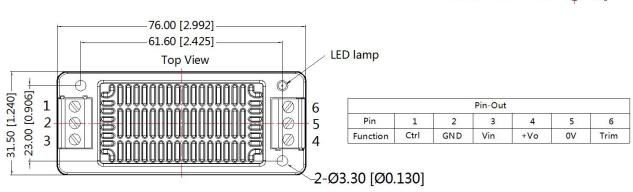
Unit: mm[inch]

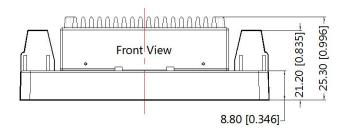
Wire range: 24-12 AWG

Tightening torque: Max 0.4 N·m General tolerances: ±0.50[±0.020]

## URF1D\_LD-40WHR3A2S (with heatsink) Dimensions







Note:

Unit: mm[inch]

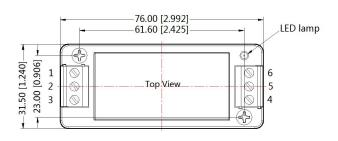
Wire range: 24-12 AWG

Tightening torque: Max 0.4 N·m General tolerances: ±1.00[±0.039]

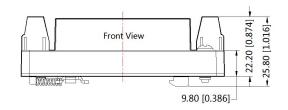


#### URF1D\_LD-40WR3A4S (without heatsink) Dimensions





Pin-Out						
Pin	1	2	3	4	5	6
Function	Ctrl	GND	Vin	+Vo	0V	Trim



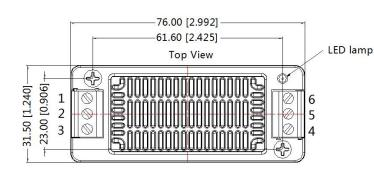
Note:

Unit: mm[inch] Mounting rail: TS35 Wire range: 24-12 AWG

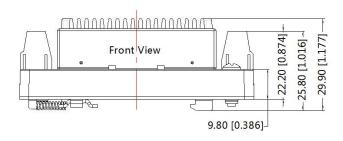
Tightening torque: Max 0.4 N·m General tolerances: ±1.00[±0.039]

# URF1D\_LD-40WHR3A4S (with heatsink) Dimensions





			Pin-Out			
Pin	1	2	3	4	5	6
Function	Ctrl	GND	Vin	+Vo	0V	Trim



Note: Unit: mm[inch] Mounting rail: TS35 Wire range: 24-12 AWG

Tightening torque: Max 0.4 N·m General tolerances: ±1.00[±0.039]



#### Note:

- 1. For additional information on Product Packaging please refer to <a href="www.mornsun-power.com">www.mornsun-power.com</a>. The Packaging bag number of Horizontal packaging: 58200035(without heat sink), 58200051(with heat sink), A2S/ A4S packaging number: 58220022;
- 2. The maximum capacitive load offered were tested at input voltage range and full load;
- 3. Unless otherwise specified, parameters in this datasheet were measured under the conditions of Ta=25°C, humidity<75%RH with nominal input voltage and rated output load;
- 4. All index testing methods in this datasheet are based on company corporate standards;
- 5. Other product application information, please see DC-DC (railway power supply) Converter Application Notes for specific operation methods;
- 6. We can provide product customization service, please contact our technicians directly for specific information;
- 7. Products are related to laws and regulations: see "Features" and "EMC";
- 8. Our products shall be classified according to ISO14001 and related environmental laws and regulations, and shall be handled by qualified units.

# Mornsun Guangzhou Science & Technology Co., Ltd.

Address: No. 5, Kehui St. 1, Kehui Development Center, Science Ave., Guangzhou Science City, Huangpu District, Guangzhou, P. R. China Tel: 86-20-38601850 Fax: 86-20-38601272 E-mail: <a href="mailto:info@mornsun.cn">info@mornsun.cn</a> www.mornsun-power.com

**MORNSUN®** 

MORNSUN Guangzhou Science & Technology Co., Ltd.