

Dual high speed RS232 isolated transceiver

RoHS





FEATURES

- Products meet EIA/TIA-232-F standard
- High baud rate of up to 115200bps
- Isolation test voltage: 3000 VDC
- Integrated isolated DC/DC converter
- lacktriangle Operating ambient temperature range: -40 $^\circ$ C to +85 $^\circ$ C
- Enhanced EMC performance with recommended external circuit

The TD302D232H/TD502D232H series of isolated dual high speed 232 transceivers are all-in-one modules with isolated power supply, isolated signal and RS232 transceiver chip integrated in one RS232 interface solution. The main products function is to switch from logic level to 232 protocols level and achieving signal isolation and the product features a constant-voltage source isolated power supply which withstands a test voltage of 3000 VDC. The products also can easily be embedded in the user's end equipment, to achieve fully functional RS232 protocols network connections.

Selection Guide					
Certification	Part No.	Power Input (VDC)	Baud Rate (bps)	Static Current (mA)	Maximum Operating Current (mA)
	TD302D232H	3.15-3.45	115200	60	90
-	TD502D232H	4.75-5.25	115200	35	80

Absolute Limits						
Item	Operating Conditions	Min.	Тур.	Max.	Unit	
Innut Current Voltages (100 a month)	3.3V series	-0.7		5	7/00	
Input Surge Voltage (1sec.max.)	5.0V series	-0.7		7	VDC	
Pin Soldering Temperature	Soldering spot 1.5mm away from case, 10s max.			300	$^{\circ}$	

3.3V Input S	pecificatio	ns				
Item		Symbol	Min.	Тур.	Max.	Unit
Power Supply Inp	ut Voltage	VCC	3.15	3.3	3.45	
TVD Logic Lovel	High-level	ViH	0.7Vcc		3.6	VDC
TXD Logic Level	Low-level	VIL	0		0.8	
DVD Logic Lovel	High-level	Voн	VCC-0.4	3.1		
RXD Logic Level	Low-level	Vol	0	0.2	0.4	
TXD Drive Current		lτ	2	_		A
RXD Output Current		I _R	_	_	10	mA
Serial Interface		Compatible with + 3.3 V UART interface only	Compatible with + 3.3 V UART interface only			

Item		Symbol	Min.	Тур.	Max.	Unit
Power Supply Inpo	ut Voltage	VCC	4.75	5	5.25	
TVD Legis Level	High-level	VIH	0.7Vcc		5.5	VDC
TXD Logic Level	Low-level	VIL	0		0.8	
DVD Logic Lovel	High-level	Vон	VCC-0.4	4.8	-	
RXD Logic Level	Low-level	Vol	0	0.2	0.4	
TXD Drive Current		IT	2			4
RXD Output Current		l _R		-	10	mA
Serial Interface		Compatible with + 5 V UART interface only				

Industrial Bus

TDx02D232H Series



Transmission Specifications						
Item		Symbol	Min.	Тур.	Max.	Unit
Derter Delen	TXD Transmitter Delay	tr	_		2	
Data Delay	RXD Receiver Delay	tr			2	us

Output Specifications						
Item		Operating Conditions	Min.	Тур.	Max.	Unit
Driver Output	High-level	RL=3k Ω to GND	5			
Voltage	Low-level	RL=3k Ω to GND			-5	VDC
Receiver Input voltage			-30		30	
Bus Interface Protection				ESD protection		

Truth Table Specifications				
Transceiver Control	Input	Output		
	TXD	T_OUT		
Send Status	L	Н		
	Н	L		
	R_IN	RXD		
Do a share Objective()	≥2.4V	L		
Receive Status [®]	≤0.8V	Н		
	0.8V≤RXD≤2.4V	Undefined state		
0.8V≤RXD≤2.4V Undefined state Note: ①The receiving threshold voltage will vary slightly with Vcc				

General Specifications		
Item	Operating Conditions	Value
Isolation Test	Electric strength test for 1 minute, leakage current <1mA	3000VDC
Insulation Resistance	At 500VDC	1000M Ω (Input-output)
Operating Temperature		-40°C to +85°C
Transportation and Storage Temperature		-50°C to +105°C
Operating Humidity	Non-condensing	10% - 90%
Safety Class		CLASS III

Mechanical Specifications		
Case Material	WH8100-F	
Dimensions	DIP8(20 x 17 x 7mm)	
Weight	4.0g(Typ.)	
Cooling Method	Free air convection	

Electror	Electromagnetic Compatibility (EMC)			
Emissions	CE	CISPR32/EN55032 CLASS A (see Fig. 2-11)		
LITHISSIONS	RE	CISPR32/EN55032 CLASS A		
	ESD	IEC/EN 61000-4-2 Contact ±4kV	Perf. Criteria B	
	RS	IEC/EN 61000-4-3 10V/m	Perf. Criteria A	
Immunity	EFT	IEC/EN 61000-4-4 ±1kV (Signal port)	Perf. Criteria B	
IIIIIIIIIII	Immunity Surge	IEC/EN 61000-4-5 ±4kV (line to line, Signal port, see Fig. 2-2)	Perf. Criteria B	
		IEC/EN 61000-4-5 ±6kV (line to ground, Signal port, see Fig. 2-2)	Perf. Criteria B	
	CS	IEC/EN 61000-4-6 3Vr.m.s	Perf. Criteria A	



Application Precautions

- 1. Carefully read and follow the instructions before use; contact our technical support if you have any question;
- 2. Do not use the product in hazardous areas;
- 3. Use only DC power supply source for this product. 220VAC power supply is prohibited;
- 4. Hot-swap is not supported;
- 5. If the external input of TXD is insufficient, the pull-up resistor should be added according to the situation;
- 6. It is strictly forbidden to disassemble the product privately in order to avoid product failure or malfunction.

After-sales service

- 1. Factory inspection and quality control are strictly enforced before shipping any product; please contact your local representative or our technical support if you experience any abnormal operation or possible failure of the module;
- 2. The products have a 3-year warranty period, from the date of shipment. The product will be repaired or exchanged free of charge within the warranty period for any quality problem that occurs under normal use.

Applied circuit

See Application Notes for Isolated Transmitter for details.

Design Reference

1. Typical application circuit

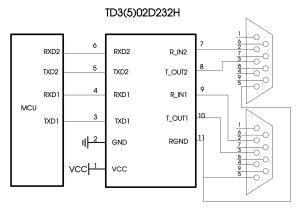


Fig. 1

Note: There are two connection modes of DB9 interface connection: direct line and cross line, which are selected according to the actual application.

2. Recommended port protection circuit

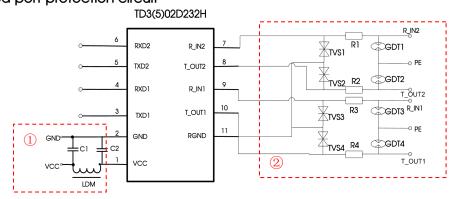


Fig.2

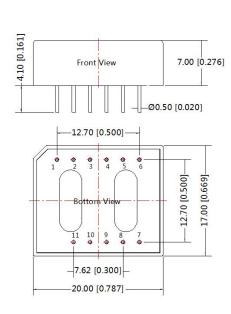
Recommended components and values:

Components	Recommended part, value
C1, C2	1uF/16V
LDM	CD43-12uH
TVS1, TVS2, TVS3, TVS4	SMCJ10CA
R1, R2, R3, R4	12 Ω /2W(Wire-wound resistor)
GDT1, GDT2, GDT3, GDT4	S30-A90X



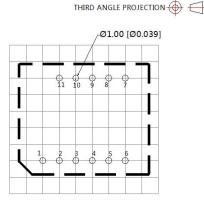
- 3. Precautions
- 1) TD502D232H is for 5V TTL level only (not compatible with 3.3V TTL level); TD302D232H is for 3.3V TTL level only (not compatible with 5V).
- 4. For additional information, please refer to our application note on www.mornsun-power.com

Dimensions and Recommended Layout



Note: Unit:mm[inch]

Pin diameter tolerances : $\pm 0.10[\pm 0.004]$ General tolerances: $\pm 0.50[\pm 0.020]$



Note: Grid 2.54*2.54mm

		Pin-Out
Pin	Mark	Function
1	VCC	Input Power +
2	GND	GND
3	TXD1	Sending Pin 1
4	RXD1	Receiving Pin 1
5	TXD2	Sending Pin 2
6	RXD2	Receiving Pin 2
7	R2IN	RS-232 Input
8	T2OUT	RS-232 Output
9	R1IN	RS-232 Input
10	T10UT	RS-232 Output
11	RGND	Isolation Power Output RGND

Notes:

- 1. For additional information on Product Packaging please refer to www.mornsun-power.com. The Packaging bag number: 58040014;
- 2. Unless otherwise specified, parameters in this datasheet were measured under the conditions of Ta=25°C, humidity<75%RH with nominal input voltage and rated output load;
- 3. All index testing methods in this datasheet are based on company corporate standards;
- 4. The above are the performance indicators of the product models listed in this datasheet. Some indicators of non-standard models will exceed the above requirements. For details, please contact our technical staff;
- 5. We can provide product customization service, please contact our technical staff;
- 6. Products are related to laws and regulations: see "Features" and "EMC";
- 7. Our products shall be classified according to ISO14001 and related environmental laws and regulations, and shall be handled by qualified units.

Mornsun Guangzhou Science & Technology Co., Ltd.

Address: No. 5, Kehui St. 1, Kehui Development Center, Science Ave., Guangzhou Science City, Huangpu District, Guangzhou, P. R. China Tel: 86-20-38601850 Fax: 86-20-38601272 E-mail: info@mornsun.cn www.mornsun-power.com

MORNSUN®

MORNSUN Guangzhou Science & Technology Co., Ltd.